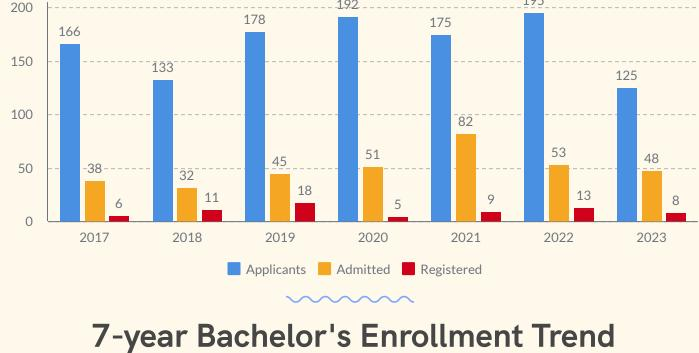


# Undergraduate **Undergraduate Admissions**





### 86 83 49

51

100

50

2

First-year

3. District of Columbia (1),

2022 Incoming Cohort: 12

Fall 2023 New Enrolled Student:

26

125

100

75

50

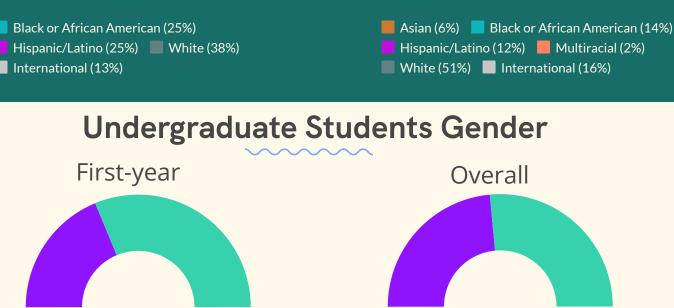
25

Returned Fall 2023: 11

18

19







19

20

Overall

3. Virginia (5)

2017 Incoming Cohort: 4

Graduated in 6 Years: 4

Fall 2023 Total Enrolled Student:

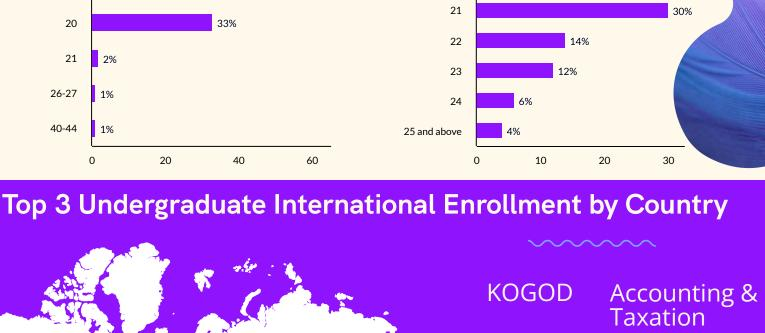
68

61

14

13

31%



1. China (10) 1. China (100) 2. Saudi Arabia (1) 2. Vietnam (16)



## Massachusetts (1), Texas (1)

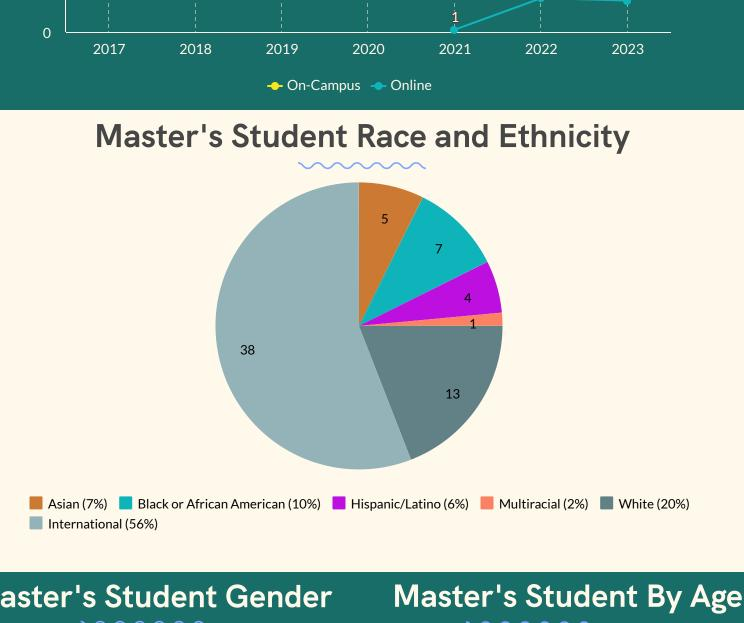
Undergraduate Enrollment by Schools and Department (2023)

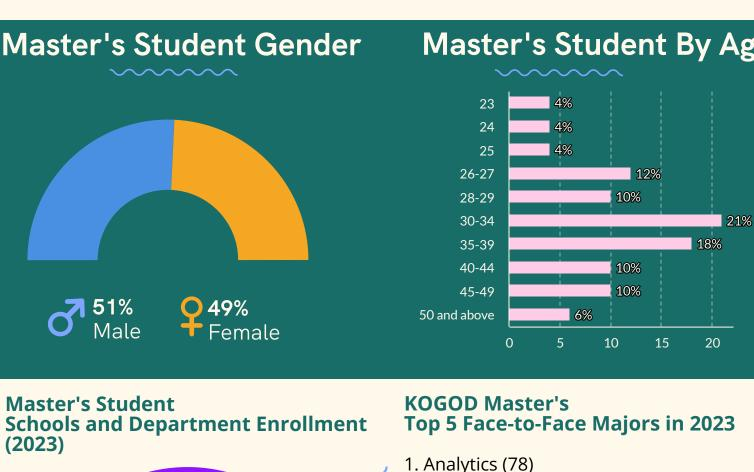
1022



## Master's Student Seven-year Enrollment Trend 124

Master's Student





#### 4. Accounting (44) 5. Finance (36) **Kogod Master's Top 3 Online Majors in 2023** 68 1.Business Administration (123) 2.International Relations & Business (24) 3.Analytics (21) **Kogod School of Business** Accounting & Taxation Department (13%)

Questions? Contact us! oira@american.edu

Source: Academic Data Reference Book. Data reported elsewhere in AU's internal dashboards and reports may not match data reported here.

532

2. Sustainability Management (56)

3. Business Administration (54)