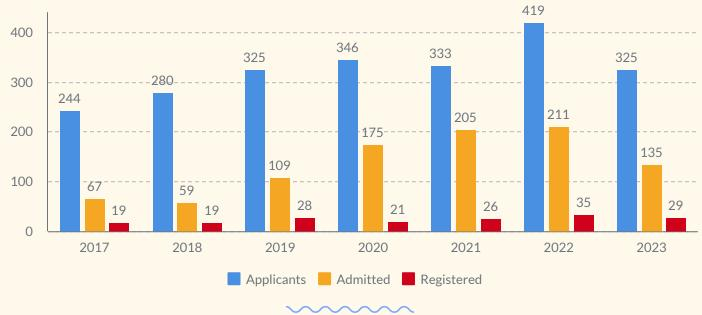
## Neuroscience At-A-Glance

This report was prepared by: Office of Institutional Research & Assessment https://www.american.edu/provost/oira/

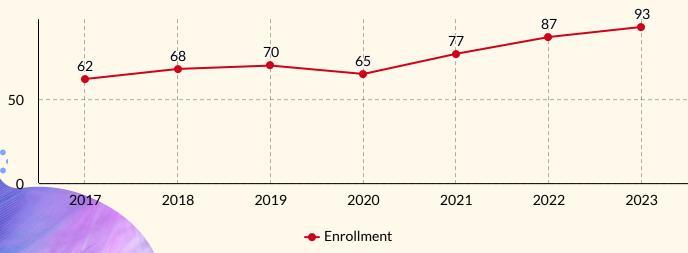
Factsheet Fall 2023

# Undergraduate

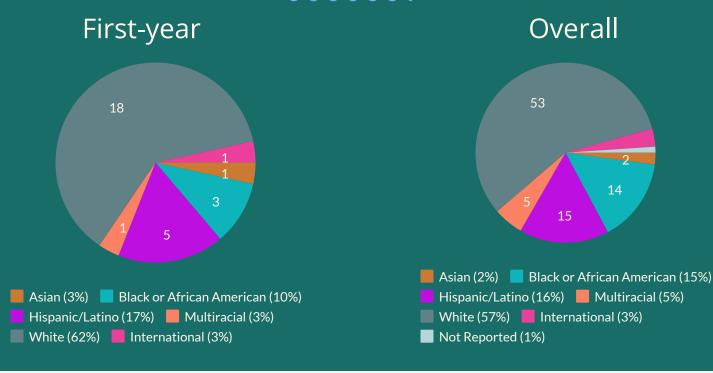
### **Undergraduate Admissions**



### 7-year Bachelor's Enrollment Trend

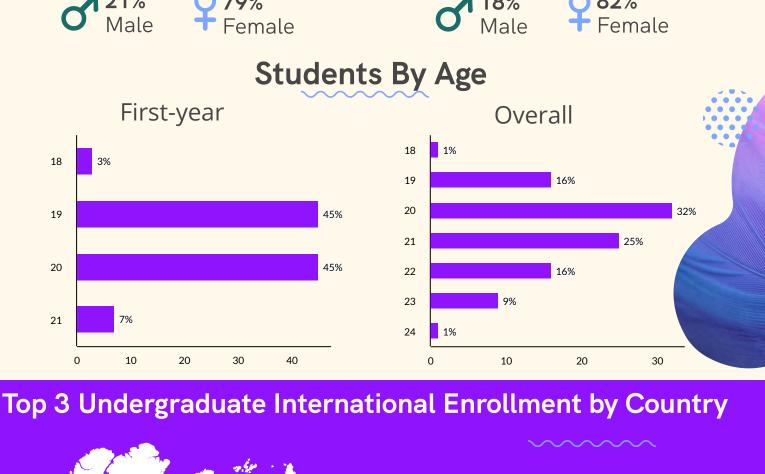


## **Undergraduate Race and Ethnicity**

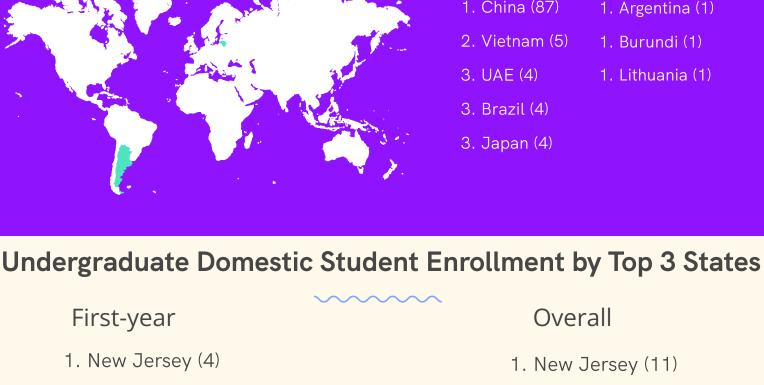


### First-year Overall

**Undergraduate Students Gender** 



### CAS Neuroscience 1. China (87) 1. Argentina (1)



Undergraduate Enrollment by Schools and Department (2023)

2264



1-Year Retention Rate:

100%

2022 Incoming Cohort: 34

• Returned Fall 2023: 34

1. Virginia (4)

2. Maryland (3)

6-Year Graduation Rate:

2. Maryland (10)

3. Virginia (9)

• 2017 Incoming Cohort: 19 • Graduated in 6 Years: 12

Source: <u>Academic Data Reference Book</u>. Data reported elsewhere in AU's internal dashboards and reports may not match data reported here.