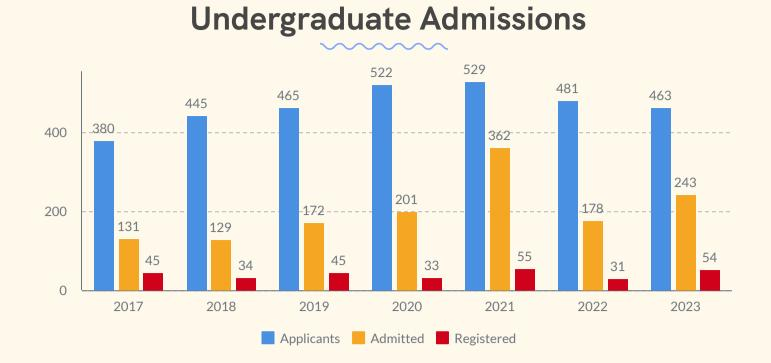
Performing Arts At-A-Glance

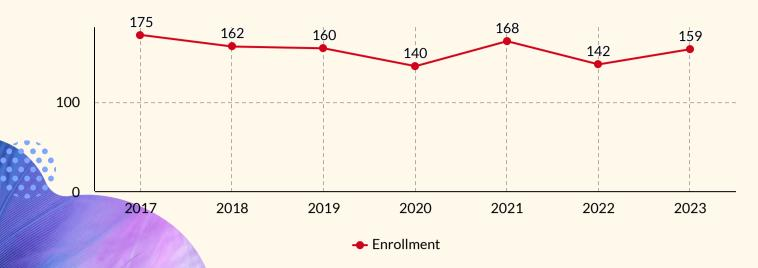
Factsheet Fall 2023

This report was prepared by: Office of Institutional Research & Assessment <u>https://www.american.edu/provost/oira/</u>

Undergraduate



7-year Bachelor's Enrollment Trend

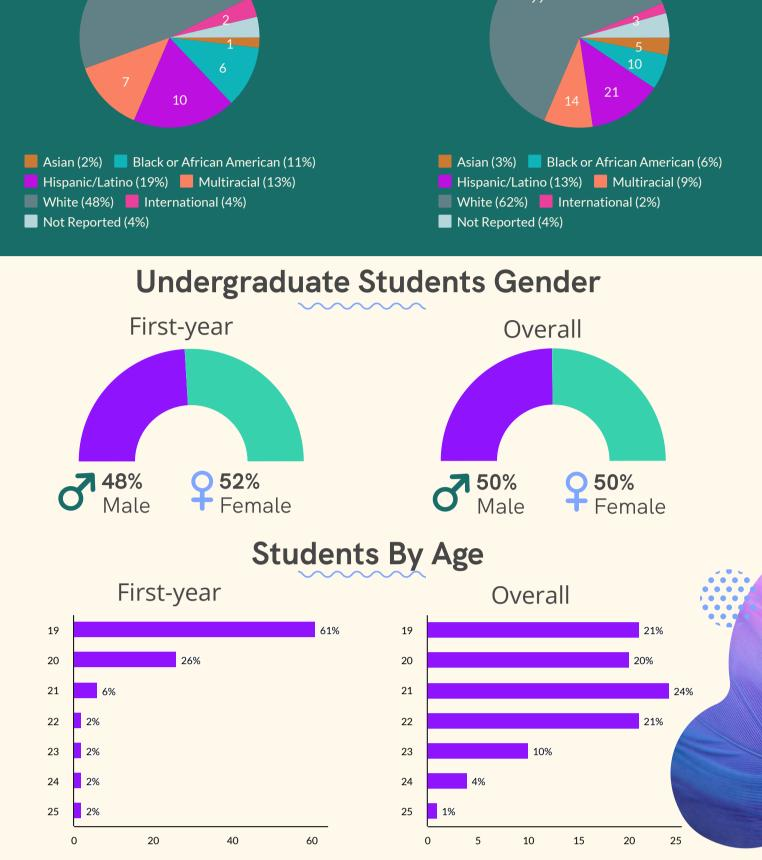


Undergraduate Race and Ethnicity

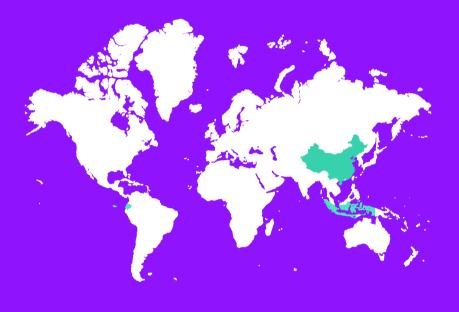
First-year

Overall

26



Top 3 Undergraduate International Enrollment by Country



CAS 1. China (87) 2. Vietnam (5) 3. UAE (4)

- 3. Brazil (4)
- 3. Japan (4)

Performing Arts

- 1. China (3)
- (5) 2. Ecuador (1)
 - 2. Indonesia (1)

Undergraduate Domestic Student Enrollment by Top 3 States

First-year

- 1. Maryland (10)
- 2. Massachusetts (7)
- 3. New Jersey (6)

Overall

- 1. Maryland (22)
- 2. New Jersey (17)
- 3. Massachusetts (15)

Undergraduate Enrollment by Schools and Department (2023)



College of Arts and Sciences (CAS) Performing Arts Department (7%)

Top 5 CAS Undergraduate Majors in 2023

- 1.Psychology (339) 2.Biology (1<u>89)</u>
- **3.**Computer Science (125)
- 4.Economics (123)
- 5. History (116)
- Musical Theatre (49) Audio Production (36) Theatre (30) Music (23) Audio Technology (17) Dance (4)

Retention Rate & Graduation Rate

1-Year Retention Rate: Full-Time First-Years



- 2022 Incoming Cohort: 30
- Returned Fall 2023: 25

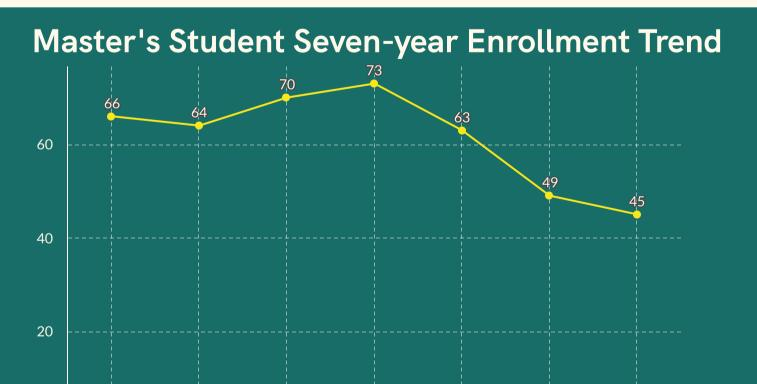
6-Year Graduation Rate: Full-Time First-Years

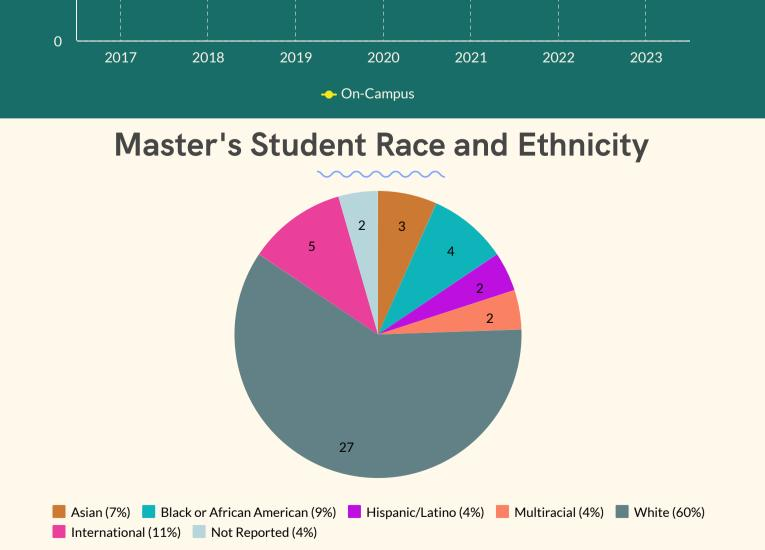


- 2017 Incoming Cohort: 37
- Graduated in 6 Years: 26

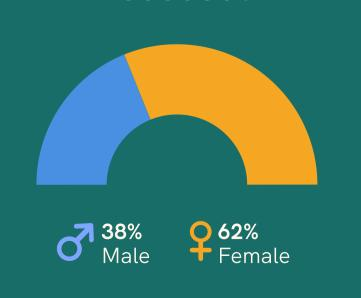
Master's Student

Fall 2023 New Enrolled Student: 18 Fall 2023 Total Enrolled Student: **45**

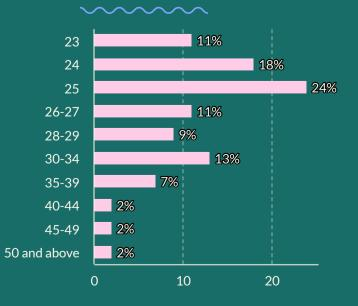




Master's Student Gender

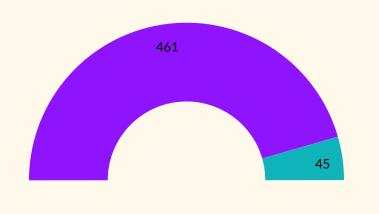


Master's Student By Age



Master's Student Schools and Department Enrollment (2023)

CAS Master's Top 5 Face-to-Face Majors in 2023



College of Arts & Sciences Performing Arts Department (10%)

- 1.Data Science (53) 2.Psychology (37) 3.Creative Writing (32)
- 4.History (29)
- 5.Arts Management (24)

CAS Master's Top 3 Online Majors in 2023

Nutrition Education (47)
Economics (18)
Data Science (9)



Source: <u>Academic Data Reference Book</u>. Data reported elsewhere in AU's internal dashboards and reports may not match data reported here.