## SOC At-A-Glance

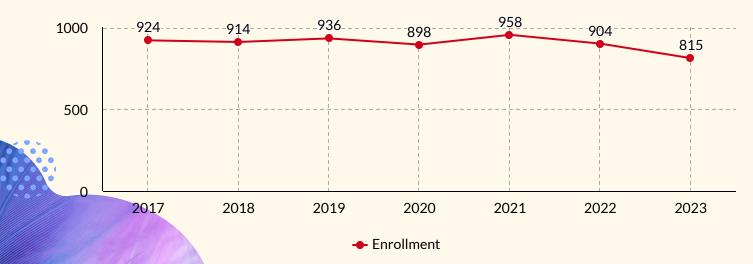
#### Factsheet Fall 2023

This report was prepared by: Office of Institutional Research & Assessment <u>https://www.american.edu/provost/oira/</u>

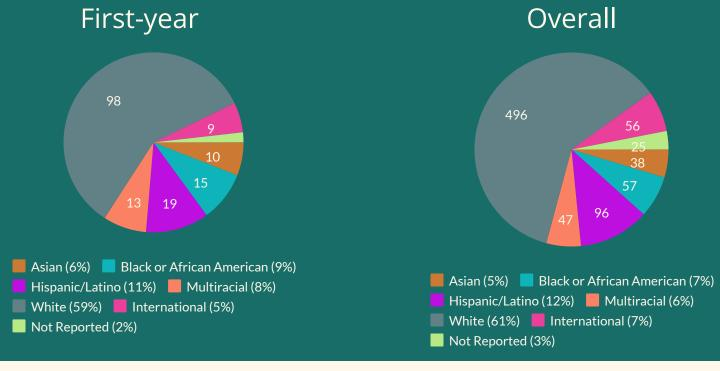
# Undergraduate

#### **Undergraduate Admissions** 1976 2000 1812 1808 1705 1641 1567 1560 1500 1089 1000 816 738 720 663 675 543 500 266 214 212 202 182 167 167 0 2017 2018 2019 2020 2021 2022 2023 📕 Applicants 📕 Admitted 📕 Registered

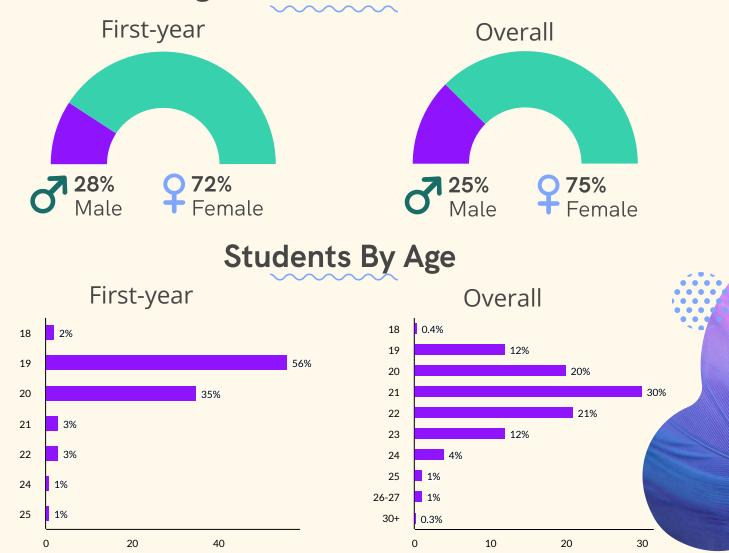
## 7-year Bachelor's Enrollment Trend



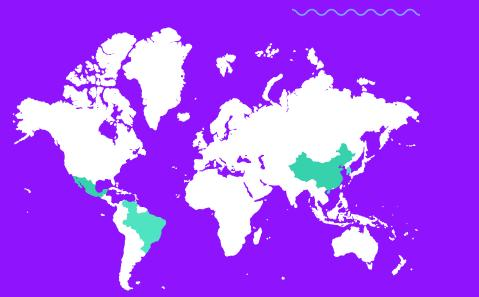
## **Undergraduate Race and Ethnicity**



## **Undergraduate Students Gender**



### Top 5 Undergraduate International Enrollment by Country



#### 1. China (24)

- 2. South Korea (4)
- 3. Brazil (3)
- 3. Mexico (3)
- 3. Venezuela (3)

### Undergraduate Domestic Student Enrollment by Top 5 States

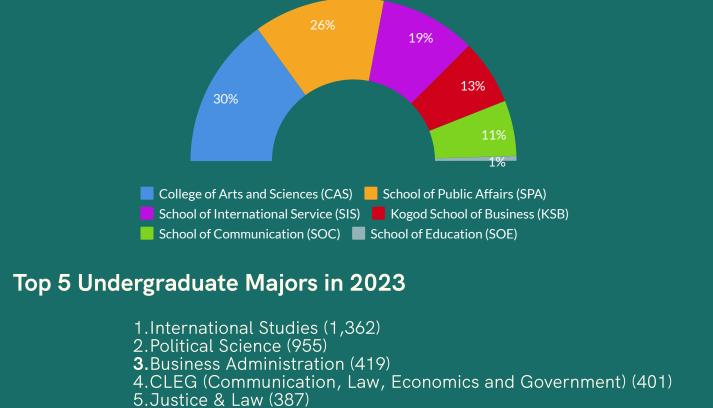
#### First-year

- 1. New Jersey (19)
- 2. Maryland (17)
- 3. Pennsylvania (16)
- 4. Massachusetts (13)
- 4. New York (13)

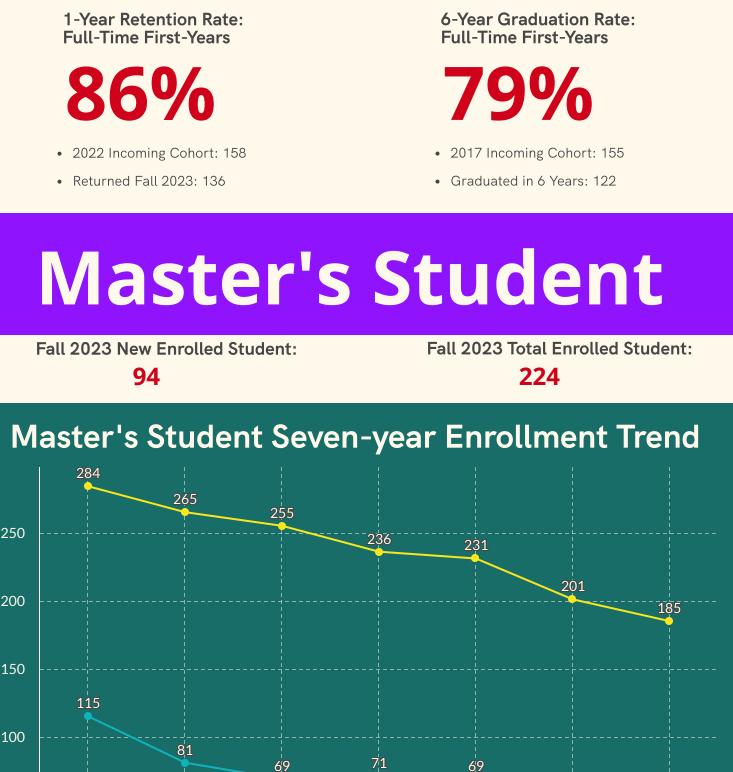
#### Overall

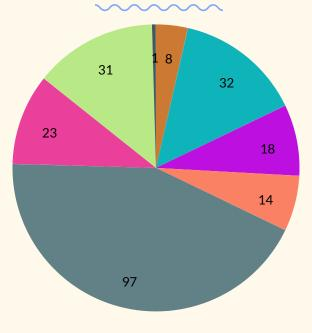
- 1. New York (83)
- 2. New Jersey (80)
- 3. Pennsylvania (72)
- 4. Maryland (68)
- 5. Massachusetts (61)

#### Undergraduate Enrollment by Schools and College (2023)



## Retention Rate & Graduation Rate





2020

- On-Campus - Online

**Master's Student Race and Ethnicity** 

2021

Asian (4%)
Black or African American (14%)
Hispanic/Latino (8%)
Multiracial (6%)
White (43%)
International (10%)
Not Reported (14%)
Native Hawaiian/ Other Pacific Islander (0.4%)

Master's Student Gender

50

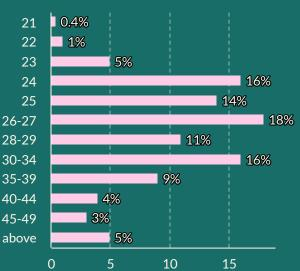
0

2017

2018

2019

## Master's Student By Age



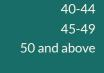
59

2022

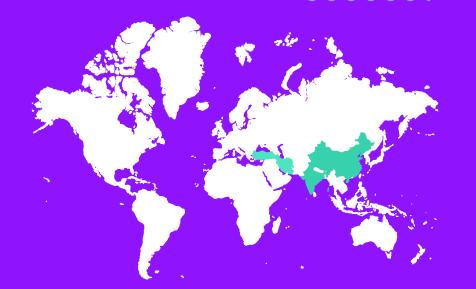
39

2023



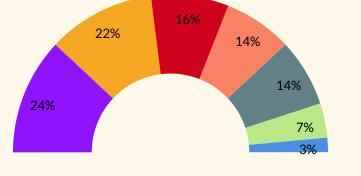


#### **Top 5 Master's International Enrollment by Country**



- 1. China (9)
- 2. India (3)
- 3. Iran (2)
- 3. Turkey (2)

#### Master's Student Schools and College Enrollment (2023)



- School of International Service
- 📕 School of Public Affairs 📕 Kogod School of Business
- College of Arts & Sciences 📃 School of Education
- School of Communication
- Office of Grad. & Prof. Studies

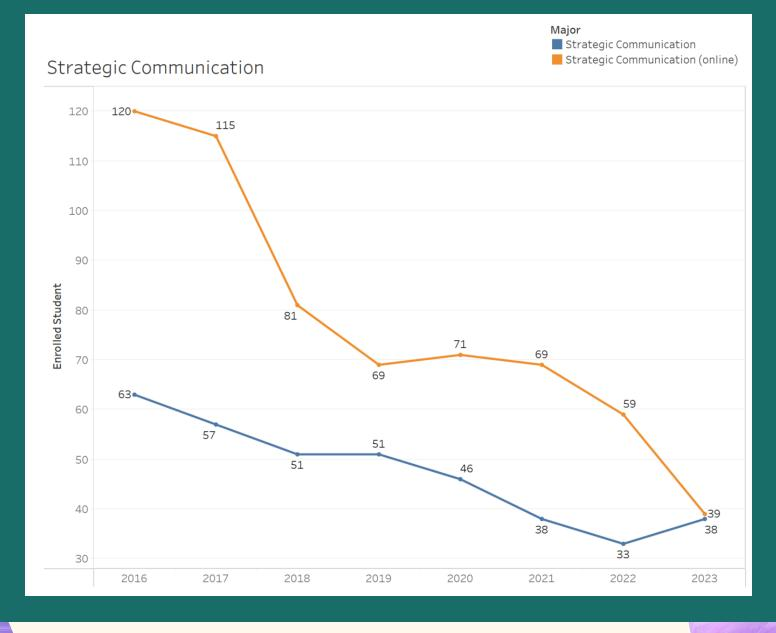
#### **Master's**

**Top 5 Face-to-Face Majors in 2023** 1.International Affairs (280) 2.Teaching (262) 3.Public Policy (162) 4.Public Administration (119) 5.Analytics (78)

#### Master's Top 5 Online Majors in 2023

Public Administration & Policy (150)
International Relations (140)
Business Administration (123)
Education Policy & Leadership (87)
Counter-Terrorism & Homeland
Security (84)

## Master's Online & Face-to-Face Enrollment (2016-2023)





#### Source: <u>Academic Data Reference Book</u>. Data reported elsewhere in AU's internal dashboards and reports may not match data reported here.